

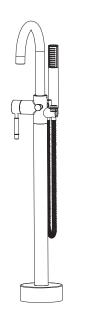
# MODEL 7550 - Contemporary Free Standing Tub Filler with Hand Shower

### Before Your Installation

- ·Read all instructions carefully.
- ·Assemble all tools.
- ·Turn off main water supply before removing old faucet and fixtures.
- ·Clean surface before installing new faucet. Insert a cloth or stopper into drain to prevent small parts from getting lost.

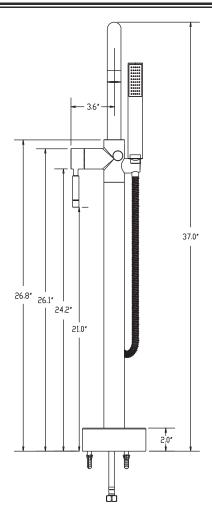
#### Tips for Successful Installations

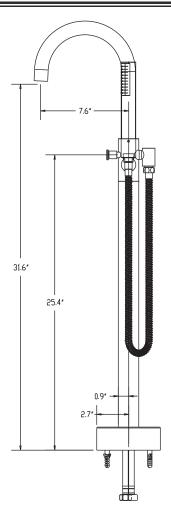
- ·Use joint compound or Teflon® tape on all threaded connections to prevent leaks.
- ·Use a soft cloth to protect the faucets finish when using a wrench, pliers or other tools that could scratch the faucet.
  Tighten all hose connections by hand. Do not
- over tighten.
- Before turning main water supply back on, open several faucets around the house to prevent pressure from building up.
- Remove aerator from faucet before turning on water. Flush drain for several minutes before replacing aerator. DO NOT use joint compound or Teflon® tape to reconnect





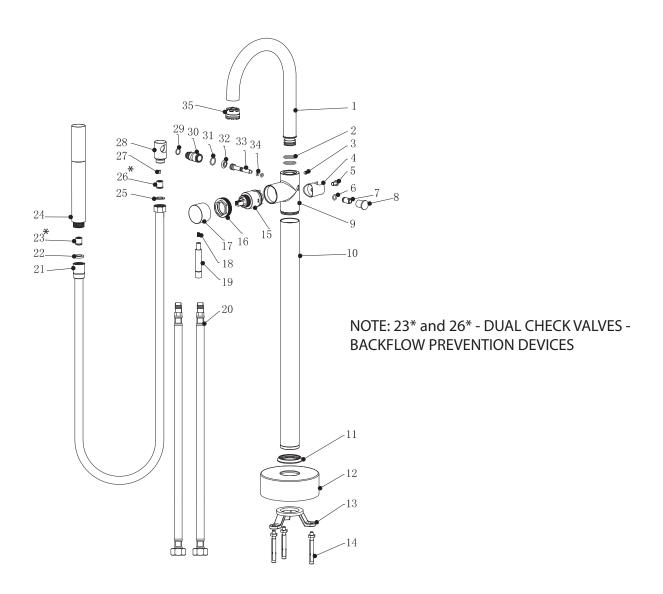
#### Specification Sheet







Tel: (800) 444-5969 www.cheviotproducts.com



## Component Parts List

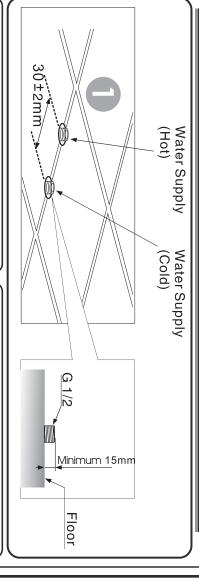
#	PART NAME	QTY.
01	SPOUT	1
02	O-RING	2
03	SET SCREW	1
04	HAND SHOWER HOLDER	1
05	RETAINING SCREW	1
06	O-RING	1
07	INSERT, CYLINDER	1
08	END CAP	1
09	MAIN HOUSING	1
10	DECORATIVE TUBE	1
11	RUBBER RING	1
12	BONNET	1
13	MOUNTING BRACKET	1
14	SCREWS	3
15	CERAMIC DISC CARTRIDGE	1
16	CARTRIDGE RETAINING NUT	1
17	HANDLE CAP	1
18	SCREW	1
19	LEVER HANDLE	1
20	HOT AND COLD SUPPLY LINES	1 ea

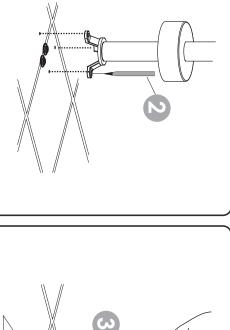
21	SHOWER HOSE	1
22	FLOW REGULATOR	2
23*	CHECK VALVE	1
24	HAND SHOWER	1
25	RUBBER WASHER	1
26*	CHECK VALVE	1
27	SCREW	1
28	ELBOW	1
29	O-RING	1
30	HOUSING, CYLINDER	1
31	O-RING	1
32	RUBBER RING	1
33	PLUNGER	1
34	SCREW	1
35	AERATOR	1

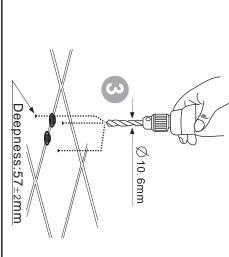


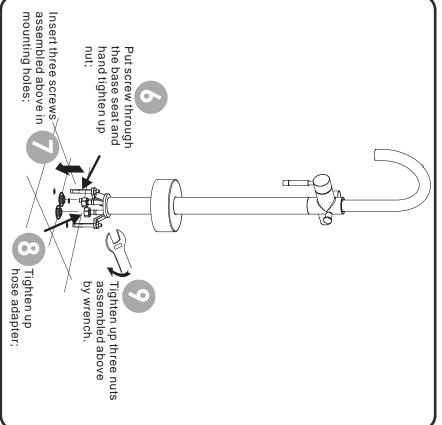


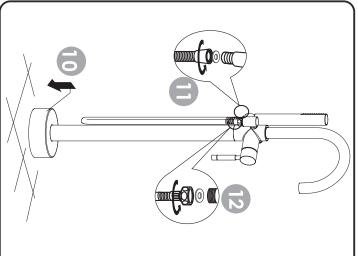
Installation Instructions











Ħ

Make sure hot water supply attaches to (H) and cold attaches to (C)

Double check the entire installation for any leaks, and to make sure the faucet is functioning properly.



Help Info? Please call (800) 444-5969 www.cheviotproducts.com

