230-67



- PRODUCT FEATURES

- Style: Contemporary
- Collection: Basic II
- Temperature Controlled By Handles
- Marble Handle

.

■ TECHNICAL DETAILS

Number of Handles: 1 Handle Turn Angle: Quarter Turn Installation Type: Wall Mounted Primary Material: Brass Valve Material: Ceramic Flow Restriction: 1.8 GPM Water Pressure Maximum: 85 PSI Water Pressure Minimum: 20 PSI Water Pressure Recommended: 60 PSI

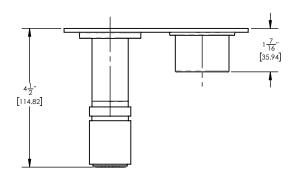


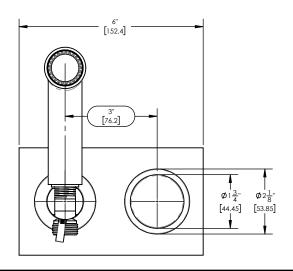
CV 14 FR-US -1.5 to 2.5 gpm

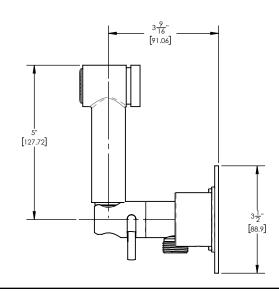
Flow Regulating Check Valve -Pressure Compensating

Combines check valve and Flow regulator

PRODUCT DIMENSIONS







www. phylrich.com

1261 Logan Avenue, Costa Mesa, California 92626.

CODES & STANDARDS

Mechanical Warranty: 10 Years from date of purchase.

Finish Warranty: See catalog for further information.